

WASTE MINIMISATION & MANAGEMENT PLAN

2024-2027



In	trodu	ction	2
1.		Waste Minimisation & Management Programme	3
	1.1.	Goals	
	1.2.	Actions	3
	1.3.	Performance and Monitoring	3
	1.4.	Waste Minimisation Commitment	4
2.		Actions & Targets	5
3.		Responsibility for Actions	10
4.		University Waste	14
	4.1.	Recycling	14
	4.2.	Organic Waste	15
	4.3.	Waste Audits	15
	4.4.	Waste & Recycling Collection	16
	4.5.	Waste Costs (2023)	17
	4.6.	Indoor Recycling Stations	19
	4.7.	Waste Disposal Methods: Issues & Options	19
	4.8.	Key Waste Streams	21
	4.9.	Main Waste Streams at UoW	21
	4.10	. Typical Waste Composition	22
5.		Other Areas for Consideration	23
6.		Education	24
7.		Waste Priorities	26
8.		Partners & Funding Potential	28
9.		UoW Action Priorities 2024-2027	29
	Prior	rity 1: Plastics and packaging	29
	Prior	rity 2: Reduce organic waste to landfill	29
	Prior	rity 3: Recycling Systems	30
	Prior	rity 4: Construction and demolition waste	30
	Prior	rity 5: Education and Awareness Raising	31
	Prior	rity 6: Business & Procurement	31
	Prior	rity 7: Hazardous and ICT Waste	32
Αŗ	pend	dices	33
	Арре	endix 1: Waste Minimisation Strategies and Legislation	33
	Арре	endix 2: Waste Minimisation Hierarchy	35
	Арре	endix 3: Waste Care Standards	37
	Арре	endix 4: Environmental Purchasing	38
	Арре	endix 5: Reduce and Recycle Check List	40
	Арре	endix 6: Reducing Packaging at UoW	43

Introduction

The Waste Minimisation and Management Programme ("WMMP") aligns with the University Charter. We have a commitment to sustainable and inclusive social, economic and environmental development.

The programme also delivers on the University Environmental Policy, which states that the University shall implement sustainable practices on campuses, which includes: efficient resource use, and managing and minimising the output of solid wastes, and discharges of liquid wastes and airborne contaminants.

The WMMP has been drafted to provide a foundation for good practice, environmental responsibility, and methods for waste reduction and diversion. The programme supports a holistic and integrated management approach, for which reduction of waste generation and its environmental impacts are key.

The WMMP refers to solid, liquid and gaseous waste. This WMMP identifies the prioritising and monitoring of waste streams, and sets goals and targets to guide better waste management and outcomes. This is relevant in terms of our waste generation, with approximately 11,500 students and 1400 staff on campus; including 1000 students living on the Hillcrest campus in the Halls of Residence.

An estimated 500 tonnes of waste is disposed of each year to landfill (80-100 tonnes of which is organic waste). Comprehensive waste audits are conducted annually, and they have collectively highlighted that 42% of waste to landfill is recyclable or compostable. The cost of waste disposal and recycling at the University exceeds \$185,000 per annum.

Waste minimisation refers to any practice which can be used to minimise the generation of waste by modifying or improving existing processes and behaviours. An extended definition of terms can be found in Appendix 1& 2.

Additional background information for this programme is provided in Appendices 1-5 which includes information about waste in New Zealand.

1. Waste Minimisation & Management Programme

The overall aim of the WMMP is to reduce the waste that the university sends to landfill and to prevent waste from accruing wherever possible in the University community.

The University of Waikato is a responsible and environmentally aware organization that endeavours to ensure that all aspects of its operation have the least harmful effect on the environment, by adopting and implementing environmentally appropriate practices in its operations.

Waste reduction is important to the University environmentally, socially, culturally and economically. The University is committed to minimising waste on campus through prevention, reduction, reuse and recycling. We recognise that prevention of the generation of waste is the preferred and most effective option. Where that is not possible, we will seek to reduce waste, reuse resources and finally recycle.

1.1. Goals

- To reduce the University's waste.
- To deliver advanced waste minimisation and management practices on our campuses.
- To contribute to research and development in waste management.
- To provide innovative solutions to waste management.
- To work with our communities to achieve effective waste management across the region.

1.2. Actions

Action 1. Establish and maintain robust systems for managing, minimising and measuring our waste streams.

Action 2. Establish systems and programmes for preventing, diverting and reducing waste on site, using best practice.

Action 3. Manage responsibly and within legal requirements, any hazardous and electronic waste, and where feasible utilise substances that lead to waste that is less hazardous.

Action 4. Model waste management and minimisation for sustainability and raise awareness of waste minimisation within the campus and in the community.

1.3. Performance and Monitoring

- Annually assess and audit to identify waste streams and recyclables volumes/weights.
- b) Annually review and report on the targets associated with this plan.
- c) Review the WMMP in 2025.

1.4. Waste Minimisation Commitment



The University of Waikato Waste Minimisation Commitment

Waste reduction is important to the University, environmentally, socially, culturally and economically.

As a responsible and environmentally aware organization, The University of Waikato will endeavour to ensure that all aspects of its operation have the least harmful effect on the environment, by adopting and implementing environmentally appropriate practices in its

The University of Waikato is committed to a Waste Minimisation Programme to help reduce the volume of waste generated by its operation.

In accordance with our Environmental & Sustainability Policy, we will manage and use resources in an environmentally responsible manner. In addition we will:

- Implement and promote waste minimisation options, systems and practices on site.
- Promote sustainable and waste minimisation behaviour amongst the University and wider community.
- Reduce waste on campus, by prevention, recycling, reduction and reuse, and seeking alternatives.
- d) Manage and minimise the output of solid wastes, discharges of liquid wastes and airborne contaminants.
- Encourage suppliers, contractors and vendors to act in accordance with our waste minimisation standards and programme.
- Work with suppliers to provide products that have the least environmental impact.
- Set targets for the reduction of both the volume and toxicity of waste streams.
- Encourage the development of innovative waste systems and support research focused on waste minimisation.
- Encourage staff to notify the Environmental & Sustainability Manager of any issues or ideas for improvement.
- Monitor the implementation of the programme by carrying out periodic audits and, when appropriate, introduce remedial measures.

Neil Quigley

Vice-Chancellor

2/7/15

Anna Bounds

Assistant Vice-Chancellor Operations

2. Actions & Targets

Action 1: Establish and maintain robust systems for managing, minimising and measuring waste streams.

Monitoring and measuring solid, gaseous, and liquid waste streams will help us make waste management decisions, manage them responsibly that meet or exceed legal requirements, including, where possible, the prevention or minimisation of such waste.

We pledge to:

- a) Track and measure both recyclables and solid waste to landfill.
- b) Record the donation and redeployment of usable items, including the diversion and capture of construction waste.
- c) Monitor and minimize, within legal requirements, liquid trade waste disposed to storm water and gaseous waste emitted into the atmosphere.
- d) safely collect, measure, and document the recycling of small batteries.
- e) Assess and track fluorescent tubes and light bulbs for recycling.
- f) Annually and accurately report on all computers and ICT products donated to schools or the community, or recycled via Hewlett Packard, South Waikato Achievement Trust and any other certified recyclers etc.
- g) Assess and report annually on greenhouse gas emissions from waste and onsite/offsite composting.

Targets and monitoring

- 1. Establish and maintain systems to track recyclables, batteries, E waste, ICT waste, construction waste, solid waste, metal, liquid and gaseous waste by mid-2025.
- 2. Establish Warpit, a furniture recycling and redeployment tool in 2025.
- 3. Maintain up to date Excel sheet and carbon calculator to assess carbon emissions.
- 4. Map out waste and recycling on campus to monitor skips more efficiently.
- 5. Develop a centralized database or system for capturing ICT recycled products.

Action 2: Establish programmes and systems for preventing, diverting and reducing waste to landfill.

To achieve this, we will:

- a) Follow the waste minimisation hierarchy of prevention, reduce, reuse, and recycle.
- b) Increase recycling rates by providing sufficient internal & external recycling facilities on campus.
- c) All recyclables should be separated and diverted to bins, receptacles, and cages on site. These include cans, glass, plastics 1&2, cardboard, paper, batteries, fluorescent lights and metal.
- d) Reduce the use of non-recyclable packaging and single use plastic on campus, including working with suppliers, contractors and tenants.
- e) Replace plastic at university events and conferences with biodegradable plates, cutlery, and cups where possible.
- f) Phase out polystyrene packaging on campus.
- g) Support and encourage reducing paper use on campus and set printers to double side.
- h) Encourage the expansion of online systems and online marking, course work and reading.
- i) Ensure that all retired computers are donated to schools or recycled via Hewlett Packard- HP Planet Partners Recycling Programme, South Waikato Achievement Trust, or equivalent.
- j) Include clauses in contracts/tenders, specifying that construction/demolition and metal waste must be minimised or recycled.
- k) Divert and recover E waste and batteries from going to landfill.
- I) Divert furniture, carpet and equipment from going to landfill.
- m) Divert organic waste on site from landfill when systems are available.
- n) Audit recycling bins and reduce recycling contamination rates annually.
- o) Work with local and regional councils on any waste issues connected with the university and students.
- p) Fleet car oil and tyres taken for recycling will be measured and documented.
- q) Carbon dioxide emissions from waste to landfill will be reported annually.
- r) Key sites audited annually on campus, and waste audit reports produced with recommendations for reducing and managing waste.
- s) Annually audit systems and procedures for improvement.
- t) Seek and investigate innovative and improved ways to manage waste and reduce costs.
- u) Work with Comms and suppliers to reduce packaging on merchandise and branded products, and sustainability of products being purchased.

Targets and monitoring

- 1. Waste contractors will provide accurate tonnage on waste to landfill and recycling by 2019.
- 2. Continue to collate and report on data/tonnage on recycling and waste weights.
- 3. Contract documents will include waste minimisation clauses by 2026.
- 4. Document and assess construction waste being disposed on site by end 2026.
- 5. Continue to expand internal recycling and systems.

Reduce Waste to Landfill:

2024	2025	2026	2027
5%	10%	12%	15%

Increase recycling on campus:

2024	2025	2026	2027
5%	10%	15%	20%

Reduce organic waste via composting, or other systems on site:

2024	2025	2026	2027
5%	10%	15%	20%

Computer paper use decrease:

2024	2025	2026	2027
5%	10%	15%	20%

Action 3: Manage responsibly and within legal requirements, any hazardous and Ewaste, and where feasible utilise substances that lead to waste that is less hazardous.

The University is committed to the responsible management of hazardous waste.

We will recover hazardous waste (batteries, fluorescent tubes, photographic chemicals, oils, solvents, acids, alkaline solutions, pesticides and computer monitors, ICT equipment, televisions, paint), or dispose of safely and legally. The University will also seek to utilise fewer toxic alternatives where feasible.

To achieve this we will:

- a) Ensure that hazardous and E waste is minimised, measured, monitored, and dealt with appropriately and legally.
- b) Ensure our E waste is separated for recycling and recovery and is responsibly and legally recycled via certified recyclers.
- c) Ensure that no hazardous wastes or paint is disposed of through the general waste or recycling streams or to drains.
- d) Recover all hazardous waste (batteries, fluorescent tubes, photographic chemicals, oils, solvents, acids, alkaline solutions, pesticides and computer monitors, televisions, paint) for recycling or safe and legal disposal.
- e) Ensure that all chemical waste and sharps and collected by a legal provider and weights are reported on annually.
- f) Ensure that relevant suppliers provide HazChem sheets and provide information on use and storage.
- g) Ensure that all chemicals and batteries are stored safely and dealt with appropriately, and discharges and spills are minimised.
- h) Seek to utilise less toxic alternatives where feasible; for cleaners, pesticides and other chemical items.
- i) Comply with Health and Safety procedures and legislation on campus.

Targets and monitoring

- 1. Continue to document, measure and manage all hazardous waste on site.
- 2. Continue to recover and deal responsibly with all hazardous waste as outlined in c) and d).
- 3. All hazardous chemicals will continue to be stored legally and safely.
- 4. Less toxic chemicals will be considered for use where possible, maintaining a preference for non-toxic cleaners.
- 5. FSEN to report annually on cost and weights of hazard material collected for
- 6. disposal.

Action 4. Promote waste minimisation behaviour amongst the University and community.

The University is committed to assisting staff, students, and the wider community to learn about waste and its negative environmental, social, cultural, and economic impact, and to encourage and support waste minimisation behaviour.

We strive to model best practice with waste management and minimisation systems and processes that support sustainability and environmental objectives and align with the University Environmental Policy. Waste minimisation research, programmes and initiatives on campus are encouraged and supported where possible and the community is engaged.

We will achieve this goal by:

- a) Raising awareness of waste and recycling via; CommUnity, the University Sustainability website, student newsletters, Greenbites, articles and wider media.
- b) Providing access to advice and education on waste, including guest lectures, resources, events and presentations on waste minimisation and the University Sustainability webpage.
- c) Encouraging innovative waste systems, procedures, programmes and initiatives and supporting research focused on waste.
- d) Collaborating where possible with councils, businesses, the community and other agencies to reduce waste.
- e) Showcasing and promoting research on waste and providing working examples of waste minimisation on campus.
- f) Encouraging and promoting the prevention, reduction and reuse of waste when purchasing.
- g) Suppliers and contractors that provide products, services and procedures, will contribute to reducing waste and providing products that have the least environmental impact.
- h) Suppliers should develop a waste minimisation plan and submit it with relevant contracts.
- i) Engaging with the community, businesses and agencies by providing presentations annually, and by aiding councils and other agencies on waste and planning.
- j) Results from waste audits on campus will be published and recommendations made for waste reduction options, annually.
- k) Working with stakeholders on campus, including Clubs, WSU and other key groups to promote waste reduction.
- 1) Caretakers/cleaners/porters separate recyclables and reduce waste where possible.

Targets & Monitoring

- 1. Awareness of waste and recycling is increased 20% through a comprehensive environmental sustainability survey for staff and students.
- 2. Continue to increase visibility and branding of waste.

3. Responsibility for Actions

ACTIONS	RESPONSBILITY
Action I: Establish and maintain robust systems for managing, minimising and measuring waste streams.	Science and Engineering technicians ITS Procurement Services Support Manager
Enhance systems to track and measure both recyclables and solid waste to landfill.	Property Services Manager
Further develop the system for tracking the donation of usable items, including the diversion and capture of construction waste.	FMD Workshop Supervisor Team Leader Logistics
Monitor, and minimise liquid trade waste disposed to storm water and gaseous waste to the environment, within legal requirements.	Maintenance Supervisor FMD Science and Engineering technicians
Set up a system to track, collect and measure small batteries for recycling.	Team Leader Logistics
Assess and track fluorescent tubes and light bulbs for recycling.	Electricians FMD
Annually and accurately report on all computers and ICT products donated to schools or the community, or recycled via Hewlett Packard, South Waikato Achievement Trust and any other certified recyclers etc.	ITS Procurement
Assess and report annually on greenhouse gas emissions from waste, fleet cars and air travel.	Fleet Manager TMC Services Support Manager Grounds Manager FSEN technicians ITS Procurement
Action II: Establish and maintain robust systems and programmes to prevent, divert, and reduce waste on campus, and from entering campus and landfill.	Property Services Manager
Increase recycling rates by; providing sufficient internal & external recycling facilities on campus.	Services Support Manager
Reduce single use and non-recyclable plastic packaging on campus	Kahurangi & campus retailers

Replace plastic at university events and conferences with biodegradable plates, cutlery and cups where possible	Events Team
Phase out polystyrene cups and plates on campus	Tenants Shops and Food Outlets Contracts Manager Procurement Manager
Work with suppliers to reduce plastic and non-recyclable packaging	Procurement Manager Contracts & Leases Manager
Support and encourage reducing paper use on campus by setting printers to double side	ITS PVCs HoSs Institute Directors
Ensure that all retired computers are donated to schools or recycled via Hewlett Packard- HP Planet Partners Recycling Programme, or equivalent.	ITS
Recycle and divert construction and metal waste where feasible.	FMD Supervisor
Divert and recover E waste and batteries from going to landfill	Team Leader Logistics
Divert furniture, carpet and equipment from going to landfill.	Logistics Space Asset Manager
Divert organic waste on site from landfill.	Property Services Manager
Audit recycling bins and reduce recycling contamination rates annually	Property Services Manager
Fleet car oil and tyres taken for recycling will be measured and documented.	Fleet Manager
Key sites audited annually on campus, and waste audit reports produced with recommendations for reducing and managing waste.	Property Services Manager
Seek and investigate innovative ways to manage waste and reduce costs.	Assistant Vice-Chancellor Sustainability

Action III: anage responsibly and within legal requirements, any hazardous and Ewaste, and where feasible utilise substances that lead to waste at is less hazardous.	ITS FSEN Technicians Laboratory users
Ensure that hazardous and E-waste is measured, monitored, minimised and dealt with appropriately and legally. Weights and costs reported on.	ITS FSEN Technicians Laboratory users
Ensure that no hazardous wastes are disposed of through the general waste or recycling streams or to drains.	FSEN Technicians Laboratory users
Recover all hazardous waste (batteries, fluorescent tubes, photographic chemicals, oils, solvents, acids, alkaline solutions, pesticides and computer monitors, televisions, paint) wherever possible, for disposing of safely and legally.	ITS FSEN Technicians Laboratory users FMD Electricians FMD Carpenters
Ensure that all suppliers will provide HazChem sheets and provide information on use and storage.	FSEN Technicians FMD Supervisor
Ensure that all chemicals are stored safely and dealt with appropriately, and discharges and spills are minimised.	FSEN Technicians FMD Supervisor
Seek to utilise less toxic alternatives where feasible; for cleaners, pesticides and other chemical items.	Services Support Manager Grounds Manager
Ensure our E waste is separated for recycling and recovery and is dealt with responsibly and legally via certified recyclers.	ITS
Action IV: Promote waste minimisation behaviour amongst the University and community.	AVC-Sustainability Sustainability Champions
Providing access to advice and education on waste, including guest lectures, resources and presentations on waste minimisation and the University Sustainability webpage.	AVC-Sustainability Sustainability Champions
Encouraging innovative waste systems, programmes and initiatives and supporting research focused on waste.	AVC-Sustainability Sustainability Champions
Showcasing and promoting research on waste and provide working examples of waste minimisation on campus.	Comms Team AVC-Sustainability Sustainability Champions

Encouraging and promoting the prevention, reduction and reuse of waste when purchasing.	All Staff
Suppliers and contractors provide products, services and procedures that will contribute to reducing waste and providing products that have the least environmental impact.	Procurement Manager Project Managers Account Managers
Where relevant suppliers to develop a waste minimisation plan and submit it with contracts.	Procurement Manager Project Managers Account Managers
Caretakers/cleaners separate recyclables and reduce waste where possible.	Services Support Manager

4. University Waste

Waikato University waste (631.3833 tonnes per year) is transported to Hampton Downs Landfill, a distance of 65km, and Tirohia Landfill, 61km.

Waste costs the University over \$225 a tonne to transport and dispose of to landfill.

There are 14 skips on campus managed by Waste Management.

The University's waste is transported by Transpacific Waste Management. 4 trucks service the University several times a week, or fortnightly. Carbon emissions from 1 rubbish truck are estimated at over 2 tonnes of CO2e a year. Four rubbish trucks would produce between 8-12 tonnes of CO2e a year. Additional impacts stem from: carbon monoxide, particulate matter, volatile organic compounds and nitrous oxides. Waste Management are looking to convert their diesel fleet to electric over the next few years.

4.1. Recycling

There are 11 external recycling stations on campus. Generally, these are utilised well with minimal contamination, except in the food courts where organic waste is mixed with landfill waste.

Internal recycling (for cans, glass and plastic) was established in 2014 and now includes 120 bins (34 stations) in; FEDU, WMS, L Block, S Block, LAW, TEMS, FASS, FSEN, FMIS, R Block, C Block, Pathways, SUB, The Pā, N Block, Food Court and the Student Centre. Further indoor recycling stations was rolled out in 2019.

Toner cartridges are collected within faculties and divisions. Plastic types 1 & 2, aluminium and tin cans, glass, paper, cardboard, batteries and fluorescent tubes are collected on campus for recycling. Some soft plastics are collected independently inside the Student Centre.

Computers are ICT equipment is collected for recycling. Small battery recycling was established in 2013, and usable furniture, equipment and carpet are gifted occasionally.

Light bulbs/ fluorescent tubes and batteries are collected by FMD porters.

Office furniture and carpet is offered to schools and non- profit organisations, and computers are refurbished for schools.

University Cleaners, contract cleaners and FMD porters collect recyclables and temporarily store them in the Grounds Department. Furniture, carpet and equipment is stored in Ruakura Stores.

Our recycling weights versus waste to landfill are 36.3% vs 63.64%.

4.2. Organic Waste

A 2m x 1.5m worm farm was established in December 2011 and diverts approximately a tonne of organic waste annually. This is located in Orchard Park

Smaller worm farms and compost bins are located in FMD, SUB, Grounds, SMPD, and the Community Garden.

OSCA, an onsite industrial composter was purchased and installed outside Bryant Hall in 2018. Trials have shown the compost to be usable and pathogen free. However, modifications are required to enlarge the entrance for easier access. The unit has been moved to College Hall.

We pay approximately \$15,000 a year for organic waste to go to landfill. However, this figure will rise with transport costs, waste levies and projected carbon emission taxes.







4.3. Waste Audits

Waste audits are conducted annually, to gauge the amount of waste to landfill, and recyclables disposed of in the waste. Waste audits in: ALPSS, ITS, the Village Green, Halls kitchens, Student Centre and WMS have collectively highlighted that 42% of waste to landfill is recyclable or compostable.





4.4. Waste & Recycling Collection

Waste Management (WM) collects the university's waste, which is taken to Tirohia and Hampton Downs Landfills for disposal. Recycling is also collected by WM and is taken for sorting in Tauranga for baling for overseas markets.

Glass

Glass goes to OI in Auckland, Metal goes to Simms Pacific. OJI Fibre collects paper and cardboard.

Hazardous waste

Approximately 150kg of Sharps and medical waste is produced each year and collected by Haztech. The Faculty of Science and Engineering manages this waste.

Batteries

Lead, Nicad, Lithium and rechargeable batteries are collected for recycling in Korea, under certified Basel Convention guidelines. Alkaline batteries are encapsulated in concrete in New Zealand. A, AA, AAA, C or D batteries are collected. These are taken by McGregor's Haztech.

Computers/Toners

Computers and ICT products are sent to HGH Services and South Waikato Achievement Trust for recycling. Computers are also gifted to schools. HP and Minolta take toners and cartridges back.

Furniture

Is collected by FMD porters and gifted to schools, marae, and other community groups. The University has also joined Freecycle, a waste exchange website, where unwanted furniture equipment and carpet is offered. An estimated 8 tonnes is redeployed and gifted each year. We are currently trialling Warpit (FurniCycle) an online tool for managing and tracking furniture.

Metal

FMD porters uplift scrap metal for recycling. There is a containment drum in FMD and skip at Stores. Scrap metal goes to Scrap Palace and South Waikato Achievement Trust which takes metals. 12-20 tonnes per year is collected.

Fluorescent tubes

These are collected at a cost of \$2 a tube. We send approximately 1200 tubes a year to JA Russell.

Paint

Some paint is sent to Resene for recycling, or contractors on site are responsible.

Oil

Waste Oil and petrol is sent to Waikato Petroleum.

Liquid waste

There are 12 grease traps which collect waste and food scraps from commercial kitchens on site. These are pumped out every 2 months and taken for disposal.

Tyres

140-150 Tyres per annum sent to Bridgestone / Firestone NZ for recycling.

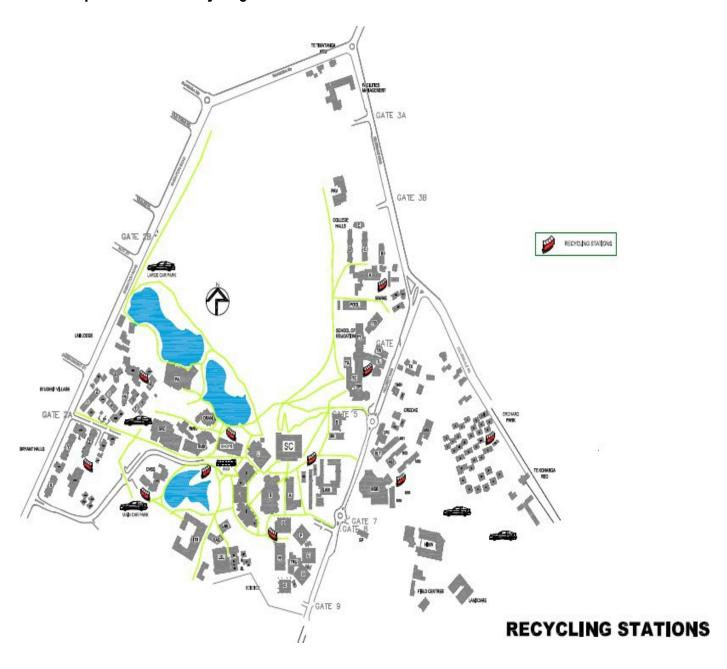
4.5. Waste Costs (2023)

Waste/recycling costs per annum are currently over \$190,000 including \$25,000 for recycling and almost \$38k for hazardous waste. There may be additional costings which may have not been captured.

Waste Type	Description	Approx. Weight	Cost	Area
Landfill	Mixed waste collected by WM for landfill.	631 tonnes	\$128,000	Lorraine Geary Mark Thompson Brett McEwan
Recycling	WM		\$35,000	Lorraine Geary Mark Thompson
Recycling	OJI (paper/cardboard) JA Russell (fluro tubes ICT		\$4,500 \$4,000 \$ 0	Lorraine FMD ITS
Green Waste	Landcycle	Approx. 210 Tonnes	\$23,000	Mark Thompson
Hazardous	Chemicals and sharps Batteries- recovered		\$45,000	Science Helen McKinnon
Tyres	Recycle We pay \$3 service fee for tyres to be taken.	142 #	\$1000	John Ireland
Approx. total			\$240,500	

Table 1 Waste costs and tonnage

Map of 11 outdoor recycling stations



4.6. Indoor Recycling Stations

A series of recycling stations were first put in place in 2014 in; WMS, L Block, S Block, FSEN, TEMS, LAW, Pathways, and the Student Centre. Within 6 months the stations diverted 1 tonne of recyclables from landfill. Recycling stations are in buildings across the University's Hillcrest campus and were rolled out in 2019.





4.7. Waste Disposal Methods: Issues & Options

- Recycling bins- landfill waste is placed in the recycling stations, and recyclables are being contaminated with other recyclables.
- A large amount of waste to landfill is recyclable or compostable (42%)
- Further internal recycling systems are required for plastic, glass and aluminium cans.
- Lack of understanding, and possibly apathy around recycling and waste disposal.
- A perception that recycling bins are rubbish bins.
- Non-recyclable plastic packaging on campus (namely polystyrene).

Waste Type	Method	Responsibility	Issues	Options
Paper & cardboard	Recycle	FMD	Co-mingled with landfill waste Cardboard recycling boxes not utilized	Education Accessible bin locations Ensure staff have recycling paper boxes in offices KPI's need to be set at high level
Aluminium cans	Recycle	FMD	Co-mingled with landfill waste	Education Bin locations Twin the bins Expand internal recycling KPI's need to be set at high level
Glass	Recycle	FMD	Co-mingled with landfill waste	Education Bin locations Twin the bins Internal recycling KPI's need to be set at high level

Plastic types 1 & 2	Recycle	FMD	Co-mingled with landfill waste	Education Bin locations Twin the bins Internal recycling KPI's need to be set at high level
Plastics 3,4,5,6,7	Landfill	FMD	Not recyclable	Reduction Phase out polystyrene KPI's need to be set at high level
Batteries	Landfill and recovery	FMD	Awareness of service Cost \$3.95-\$5.95kg	Haztech for recovery Education Promote KPI's need to be set at high level
Cell phone batteries/ computers	Recovered	ITS	Awareness of service.	Promote KPI's need to be set at high level
Toners/cartridges	Recovered/ recycled	ITS	Capture	Promote KPI's need to be set at high level
Organic	Landfill	FMD	Greenhouse gases Leachate	Diversion-on site or compostable offsite KPI's need to be set at high level
Hazardous	Secure collection	FSEN	Cost	Use and monitoring KPI's need to be set at high level
Construction	Recycle Disposal	FMD Contractors	Some waste to skip. No amounts audited	Contract requirements to recycle and monitoring KPI's need to be set at high level
Green Waste	Recycle	FMD	Costs to transport off site	Investigate on site chipping? KPI's need to be set at high level

4.8. Key Waste Streams

Recyclables	Hazardous	Waste to landfill	Liquid/gaseous
Aluminium Metal Construction Furniture Carpet Cardboard Paper ICT products Glass Batteries Plastics 1&2 Some organic	Chemicals Pesticides Batteries Oils Fluorescent tubes Light bulbs Paint Solvents, Computers Monitors Televisions ICT waste	Plastic Glass Carpet Construction Metal ITC Organic Rubber Hazardous Paper Cardboard Light bulbs Material	Science Lab Engineering Chemistry Chimney

4.9. Main Waste Streams at UoW

The two top waste streams on campus, are currently not that well recycled (except for 2.5 tonnes of organic waste in the Village Green, and a small number of worm farms and compost bins).

Most furniture and carpet is removed and recycled and some wood.

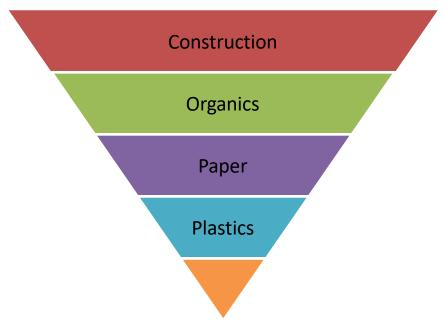


Figure 1 Main waste components UoW

4.10. Typical Waste Composition

Five comprehensive waste audits across the university have highlighted that 42% of our waste to landfill is recyclable.

The largest components of waste (by weight) are generally food waste, glass bottles, paper and plastic packaging.

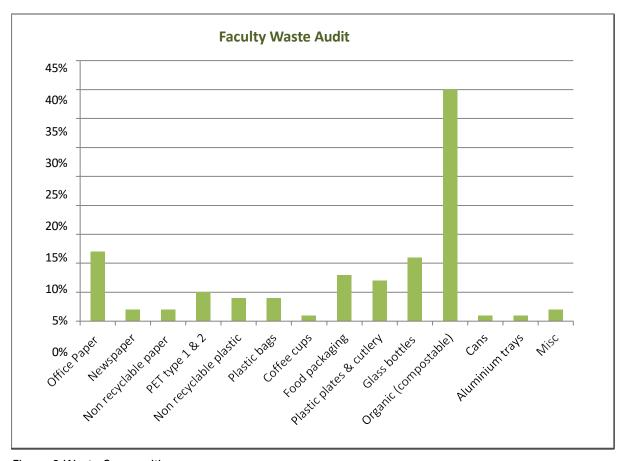


Figure 2 Waste Composition

Waste Audits are conducted at the university on an annual basis, usually in conjunction with student's course work. The rationale for auditing is to: identify how much waste is being disposed of to landfill, highlighting issues with recycling, and recommendations for further systems or education. It also allows benchmarking to assess whether waste has increased, stayed the same, or decreased. It is also a useful educational tool to highlight our waste generation and disposal options to students.

5. Other Areas for Consideration

Printing

Although paper use has decreased, due to online systems, a large volume of paper is still utilized for printing on campus. We spend \$75,000 on copier paper and \$42,000 on ink cartridges in a year.

We will investigate and encourage alternatives such as: electronic transfer of information, efficient use of paper when printing, and setting printers to double side and print black and white. Recycled paper could be promoted at the University if compatible with photocopiers. Recycled card for business cards should be an option when ordering online.

Use of low toxicity ink and toner products

We will seek to use ink and toner products on campus that have low toxicity to human health and the environment where practicable. Toners and cartridges should have the ability to be reused.

The efficacy of these collection programmes will be assessed.

ITS

The University will explore ways to use IT to provide information and suggestions for actions that could enhance sustainable behaviour for staff and students on campus (take back, recycling, double siding, and computer shutdown). Purchases of hardware and software, and disposal of e- waste, should consider environmental, social and economic factors.

Campus businesses

We encourage all independent and subsidiary businesses to adopt sustainable practices. This includes consideration of environmentally-friendly products and services, adoption of a waste minimisation plan, and engagement in ethical and fair trade practices. All campus businesses will be made aware of policies relating to sustainability on campus.

Twinning the bins

Rubbish bins should be co-located with recycling bins/stations. The Village Green is a priority area for this.

Charges

Consider charging each faculty or school for its waste in the future.

KPI's

Set targets high level.

6. Education

A range of education initiatives have been established around waste and awareness raising.

- 1) Lectures and workshops have been developed and delivered to staff and students.
- 2) A monthly environmental column in the University magazine 'CommUnity' features waste initiatives on campus, projects and facts and figures, and a biannual newsletter highlights waste issues and information.
- 3) Waste and recycling has been branded at the University to encourage and engage students to recycle correctly (WASTED).
- 4) A FASS student won the 'design an Enviro Mascot' for the University, which features a rat recycling super hero. Animated films have been made starring Ratty the Recycler. http://www.youtube.com/watch?v=zt3Opb1rJlg https://www.youtube.com/watch?v=nQrAZSfhB5w
- 5) Students have monitored recycling bins at lunchtime to reward students who use them correctly.
- 6) Annual waste audits with students highlight waste produced and composition.
- 7) We have created an Enviro Facebook page for students.
- 8) Sustainability webpage with waste and recycling information.
- 9) We have developed a campaign/programme for student engagement.
- 10) Waste Education films: https://www.youtube.com/channel/UC4D0asNBTNoVFTfWAafP7Jg/videos
- 11) Green Office- desk top waste cube and increased recycling rolled out 2019-2020.



Ratty the Recycler



Students from the Enviroclub

Education is crucial for changing behaviour. Education arms people with the knowledge to make informed decisions. The key is making waste and education visible and accessible in order to change behaviour.



Figure 3 Behaviour Change Components

7. Waste Priorities

Waste	Priority	Issues	Solutions
Waste Reduction	1	Reduction of waste and costs High costs Environmental impact Waste levy increase	Set high level targets and KPI's Mock invoices to Deans/PVC's of faculties/divisions FMD staff to support
Set up robust systems to track and measure waste	2	Waste to landfill could be reduced significantly High costs Environmental impact Waste levy increase	Waste contractors to provide accurate weights Excel sheets or tools to track and manage waste and recycling Donations of equipment/furniture tracked
Polystyrene packaging	3	Potential environmental and health impacts Non-recyclable Highest landfill charge	Ask suppliers to take back polystyrene packaging and use an alternative. Audit packaging in ITS and Officemax
Organic waste to landfill	4	Organic waste causes greenhouse gases; methane and carbon dioxide, carbon miles	Diversion onsite- worm bins and compost bins Trial OSCA composter Research alternatives
Recyclables mixed with waste to landfill	5	Recyclable cans, bottles and glass are being deposited into the rubbish Costs and landfill space/environmental impact	Education/posters and signs on what is recyclable Wasted Brand. Guest lecture and info in induction booklet and talks Students to educate bin users at lunchtimes Additional internal stations needed
Plastics 3,4,5,6,7	6	Non-recyclable	Reduce purchasing and use. Seek alternative packaging. Ask suppliers to take back polystyrene or use alternative
Construction Waste	7	More accurate figures required and usable material captured and diverted	Audit Contractors accountable for minimsing, diverting and recycling and reporting amounts Clauses in contracts Waste Plans required by relevant contractors

Hazardous Waste E Waste	8		Liaise with science & engineering and ITS on current systems
Café staff and customers not recycling	9	Staff and students from main cafes on campus throw recyclables into the rubbish rather than recycle bins	Work with Cafes Students to educate other students Twin the bins (remove bin from outside café and place with recycling stations)

Table 3 Key Priorities

8. Partners & Funding Potential

The Ministry for the Environment has funding via the Waste Management Fund for waste initiatives. Funding for research and development has been provided by Waikato Regional and Hamilton City councils.

Collaboration and sharing expertise and research with regional stakeholders and councils is clearly beneficial for both parties by enhancing the ability to achieve more, working more efficiently, sharing resources, and having common united goals in solving waste issues.

9. UoW Action Priorities 2024-2027

What	How	Time frame	Who
Waste Reduction	Mock invoices KPIs to Deans, Directors and Faculty Managers/PVC's WMMP implemented and actioned Awareness raising	2026	Director FMD VC SEM
Waste Recycling	Further recycling stations and Green Office Project rolled out Budget required, or Support Services Manager budget \$10k	2026	SEM SSM
Meets UoW WMMP obje	ectives 1-4	•	•

Priority 1: Plastics and packaging

What	How	Time frame	Who
Polystyrene packaging	Phase out polystrene packaging, especially on ICT products	2025	SEM ITS
Number 3-7 plastics	Reduce use on campus and replace with alternatives where possible	On-going	SEM U Leisure Procurement Suppliers
Plastic packaging	Phase out on food stuffs. Encourage and expect compostable packaging. Single use plastic phase out.	2025	Shops Cafes SEM Lease and Contracts Manager
Meets UoW WMMP object	tives 2&4		L

Priority 2: Reduce organic waste to landfill

What	How	Time frame	Who
Food waste	Continue trialing organic waste diversion systems.	2025	SEM
	Budget required: \$35k		

Green waste	Investigate green waste use on campus and diversion to compost unit	2025	SEM Grounds Manager
Meets UoW WMMP objectives 2&4			

Priority 3: Recycling Systems

What	How	Timeframe	Who
Collect weights on plastics 1 & 2 recycled	Waste contractors to provide weights on individual recyclables: paper, cans, glass and plastics 1&2. Internal recycling stations weights	2025	SEM Support Services Manager Waste Contractor
Establish further internal recycling	Recycling internally, currently caters for paper. Plastics, glass and cans are required. Audit to assess areas that require this. Work with cleaners and porters to collect.	2025	SEM SC Support Services Manager
	Budget required: \$3k.		
Twin the Bins	Move rubbish bins and recycling stations together	2025	Grounds Manager Services Support Manager
Annual waste audits to ascertain amounts and recyclables to landfill	Conduct in co-operation with faculties. Good student research	Ongoing	SEM SC
Meets UoW WMMP objective	s 1,2,4	1	

Priority 4: Construction and demolition waste

What	How	Time frame	Who
Divert and manage construction waste from landfill	Education and contract requirements in place Waste Plans required where relevant	2025-2027	Group Manager FMD SEM Project Managers
Improve system for measuring waste to landfill	Document weights and monitor	Ongoing	SEM

Improve systems for diverting waste	Trial FurniCycle (Warpit) and Freecycle website and database.	Ongoing	SEM SC
	Budget required: \$5k annually		
Meets UoW WMMP objectives 1,2,4			

Priority 5: Education and Awareness Raising

What	How	Timeframe	Who
Education/awareness raising around waste	Workshops, presentations, CommUnity column, UoW Enviro webpage, Enviro Facebook Page and monthly newsletter. Branding waste and engaging students with competitions, film and posters.	On going	SEM CME SC
Improving student recycling	Hire students to educate lunchtime users of bins	Ongoing	SC, SEM
Collaboration	Collaborate with the community, councils and business to deliver waste education and solutions	On going	SEM, SC
Meets UoW WMMP objective 4	1		•

Priority 6: Business & Procurement

What	How	Timeframe	Who
Investigate an environmental purchasing policy or clauses	In line with the waste programme	2025	SEM Procurement Manger
Identify the top 10 suppliers for the university and investigate their impacts and options for them to improve sustainability performance	Access to supplier database	2027	Procurement Manager SEM
Meets UoW WMMP objectives	1&4	•	•

Priority 7: Hazardous and ICT Waste

What	How	Timeframe	Who
Assess systems that measure and divert hazardous waste	Recover all hazardous waste (batteries, fluorescent tubes, photographic chemicals, oils, solvents, acids, alkaline solutions, pesticides and computer monitors, televisions, paint) wherever possible, or dispose of safely and legally.	Undergoing	SEM FSEN Manager Support Services
Decrease or improve the quality of liquid trade waste disposed to storm water.	Ensure signage and contract information	2026	Group Manager FMD SEM
Battery Recycling	Set up safe treatment and recovery with contractor using Basel Convention Guidelines Budget required: \$1k	On going	SEM Support Services Manager
Audit hazardous chemicals	Assess chemicals used on campus and suggest less toxic where possible	2025	SEM Support Services Manager FSEN
Meets UoW WMMP objective 3	3		

Appendices

Appendix 1: Waste Minimisation Strategies and Legislation

Te rautaki para Waste Strategy 2023 for a circular Aotearoa New Zealand, sets out the Government's long-term priorities for waste minimisation and management. The Strategy provides direction to local government, businesses and communities on where to focus their efforts in order to deliver environmental, social and economic benefits to all New Zealanders. The key goals are:

- Getting rid of waste including the reduction of harmful emissions
- Moving towards a circular economy

Several councils have included a third goal: Avoiding the Creation of Waste.

Waikato Regional Waste Prevention Action Plan 2020-2025, states that over 700,000 tonnes of waste is estimated to be going to Waikato landfills annually, and that waste to landfill in the Waikato has increased 19% in the last 5 years.

The regional strategy outlines how regional council will work collaboratively with key stakeholders to achieve the following goals:

To protect our communities, land, water and air from harmful and hazardous wastes

To encourage resource efficiency and beneficial reuse that creates sustainable, economic growth.

Waste Minimisation Act

The Waste Minimisation Act 2008 aims to encourage waste minimisation and decrease the environmental harm of waste generated through the manufacturing of goods or by reducing the amount of waste disposed to landfill.

The Act:

- Puts a levy on all waste disposed of in landfills to generate funding to help support local government, communities and businesses invest in initiatives that reduce the amount of waste
- Helps and, when necessary makes, producers, brand owners, importers, retailers, consumers and other parties take responsibility for the environmental effects of their products through product stewardship schemes
- Allows for regulations to be made making it mandatory for certain groups (for example, landfill operators) to report on waste data to improve information on waste minimisation
- Clarifies the roles and responsibilities of territorial authorities with respect to waste minimisation

• Introduces a Board to give independent advice to the Minister for the Environment on waste minimisation issues.

As a leader, and a responsible organisation, the University will align its waste minimisation and management programme with the goals of these documents.

Appendix 2: Waste Minimisation Hierarchy

The University will observe the following hierarchy as best practice. Preferred and most effective options for waste reduction are avoidance or prevention. To achieve this, procurement of products, their impacts and packaging need to be addressed. The life cycle of products should also be considered.



Figure 4 Waste Management Hierarchy 1

Prevention: "avoiding or halting the purchase of an item after considering its life cycle impacts". Prevention/avoid is at the apex of the waste minimisation philosophy. It involves an understanding of the materials and energy inputs and outputs.

Reduction: "means lessening waste generation". Minimising or reducing waste seeks increased efficiency of the use of raw materials; energy, water and other resources, or the protection of natural resources by conservation.

Reuse: "means the further using of products in their existing form for their original purpose or a similar purpose". This includes establishing waste exchange registers; the second-hand market and opportunity shops as well as supporting reusable packaging systems.

Recycling: "means the reprocessing of waste materials to produce new products".

This aspect is the most practiced and measurable. Obvious methods include kerbside collections of recyclables; drop-off points for recyclables and facilities for the recovery of

_

¹ Gold Coast City Council. (2010). http://www.greengc.com.au/get-informed/what-is-waste

construction and demolition waste. Recycling is driven by economics and markets, and is often reliant on funding.

Recovery: "means extraction of materials or energy from waste for further use or processing". The recovery option is most usually associated with recovering green-waste for composting, and also heat and energy from the same process. This aspect offers the single greatest waste reduction strategy and has considerable benefits in reducing the impact of greenhouse gas emissions; reducing the volume and biological impact of landfill leachate and providing benefit to the land through the use of the products.

Treatment: "means, subjecting the waste to any physical, biological, or chemical process to change the volume or character of that waste so that it may be disposed of with no or reduced significant adverse effect on the environment". Options include incineration, pyrolysis and some high technology mechanical composting operations.

Disposal: "means final deposit of waste on land set apart for the purpose". This relates to an appropriately consented landfill site.

Appendix 3: Waste Care Standards

- 1. All waste produced must be stored, carried, kept, processed, treated or disposed of in accordance with regulations.
- 2. Waste must be securely stored in compliant and suitable containers and locations pending uplift and disposal. The material and construction of the container must be resistant to the nature of the waste (e.g. corrosive, sharps) and suitable for the storage environment. The container will be securely sealed to prevent accidental spillage/leakage.
- 3. Segregation of waste should take place to prevent mixing of incompatible materials and to allow for recycling.
- 4. Waste collections should not prevent safe access or egress of people.
- 5. Waste should not be stored in plant or electrical switch rooms, near to heat or ignition sources or hinder access to equipment.
- 6. The office or unit holding any waste prior to collection must ensure that the waste is suitably described, inventoried, packaged and available for uplift.
- 7. Waste and recycling removed from University premises must only be transported by persons or Service Providers who are authorised to do so.
- 8. Ensure all redundant IT equipment is reused or gifted where possible.
- 9. Hazardous Wastes: ensure that no hazardous wastes are disposed of through the general waste or recycling streams or to drains. Any discharge to sewer from University premises that may present a substantially greater risk than domestic sewage and must be assessed.
 - Ensure Duty of Care compliance including appropriate segregation, inventorying, recording, describing and storage of Hazardous Wastes.
 - Nomination of 'Responsible Person(s)' to coordinate Waste disposal for any radioactive, healthcare, animal by-product, chemical or otherwise Hazardous Wastes.
- 10. Ensure that Waste Management practices and procedures are audited regularly and that any changes that may be required as a result of these reviews are carried into effect.
- 11. Enable the investigation of any incidents or accidents relating to Waste Management.

Appendix 4: Environmental Purchasing

"Green procurement" or "sustainable procurement" is obtaining goods and services so that the business or organisation has a minimal impact on environment and society. To protect corporate reputation many businesses are adopting these practices and ensuring their suppliers do not have negative social or environmental practices. It also allows businesses to align themselves with suppliers who have similar ethics and practices.

Most products purchased have some environmental impact. The University seeks to play its part in minimising this impact.

We will endeavour to:

- Work with suppliers to provide products that have the least environmental impact.
- We will purchase low environmental impact cleaning products where possible.
- Ask for Eco efficiency and certification in relevant tenders.
- Purchase printing paper that adheres to recognised environmental standards.
- Work with suppliers to take back polystyrene packaging /and/or replace with alternative packaging.

Product Stewardship

Product stewardship encourages the effective reduction, reuse, recycling or recovery of products, and to manage environmental harm arising from the product when it becomes waste. It also promotes the responsibility of designing products so that the material used in manufacture can be recovered and re-used, and the amount of packaging and energy used in production is minimised.

Choices that consumers make have the potential to influence producers in their responsibility towards more sustainable production and packaging. Moreover, consumers have a responsibility to purchase in line with this principle.

Life Cycle Analysis (LCA)

LCA assesses environmental impacts associated with all the stages of a product's life from-cradle-to-grave (i.e., from raw material extraction and energy to materials processing, design, manufacture, distribution, use, repair and maintenance, and disposal or recycling). It may also include environmental impacts and health.

The assessment identifies changes at each stage of the cycle that can lead to environmental improvements and savings. In terms of suppliers to the University, this is a useful tool to check environmental credentials and origin of products, and to inform ethical purchasing.



Figure 5 Life Cycle²

Kaitiakitanga - Guardians of the Environment

We are all responsible for looking after the environment, and for our purchases and resulting waste. Kaitiakitanga holds a holistic view of the environment and recognises the relationship between all things. It is also an obligation of current generations to maintain the life sustaining capacity of the environment for present and future generations.

The Resource Management Act 1991 shows the relationship between Māori and ancestral resources as a matter of national and cultural importance. The management and disposal of waste is of significance to Tainui.

-

² SolidWorks. (2010). https://www.solidworks.com/

Appendix 5: Reduce and Recycle Check List

PREVENTION [] Is the item low toxicity, long lasting and locally made? [] Do we really need the item? REDUCE: [] Consider leasing/sharing rather than buying [] Is upgrading, reconditioning, or extending the life of our current model a better option? Buy items that are long lasting, even if they may cost more initially [] Rechargeable batteries [] Rewritable CDs/DVDs [] Consider how long this product will last compared to another model? Buy items that are energy-efficient [] Energy-saving light bulbs [] Computers [] Hybrid or other more fuel efficient vehicles [] Configure the Power Management facilities within office PCs When printing consider [] Print double-sided (set to default to all printers) [] Only printing when necessary – otherwise read on the screen [] Reduce the margins and adjust fonts to maximise paper use [] Use email to communicate where possible **REUSE** Reuse everything we can: [] the back of used paper: keep used A4 paper flat in a box for scrap paper, or next to the photocopier for internal photocopying [] disks, CDs, DVDs [] food scraps – compost, feed to worm farm or use Bokashi [] Use washable cups/mugs rather than plastic/polystyrene ones

[] Buy products that are packaged in reusable materials
[] Buy in bulk to reduce packaging
[] Avoid polystyrene packaging
[] Use No Throw- a waste exchange service to advertise items that could be reused by someone and to look for items that you could use.
RECYCLE
[] Recycle as much as possible of what we cannot reuse: printer cartridges, paper, plastic containers, tins, cardboard, mobile phones etc.
[] Buy products that are recycled and/or recyclable:
[] unbleached, recycled printing/office paper
[] unbleached, recycled toilet paper
[] Buy products that are packaged minimally in recyclable materials, such as paper and Cardboard
[] Source local and/or New Zealand made products
REVISE
[] Revise our practices to see if we are reducing waste as efficiently as we can. Record changes we make in purchasing and calculate the savings—both environmental and financial.
Office Paper
Consider purchasing recycled paper or paper from sustainably managed forests. Impacts from paper are broad:
 Managing and harvesting of the forest Producing pulp and paper Processing the paper product as waste Processing production waste Post-consumer waste.
[] Ensure that energy conservation features (e.g. timing for sleep mode) are enabled. To maximise energy conservation, turn off the computer and monitor completely at the end of the working day. Or use the IT computer shutdown.
Maximise resource efficiency
[] Obtain maximum lifespan from equipment before replacing: where possible upgrade existing units rather than buying new.

[] Consider whether surplus equipment may be able to be reused through a computer
recycling firm, sale to staff, auction, or donation to community groups.
[] Prefer suppliers who provide products in packaging which has recycled content and is
recyclable.

Soaps & cleaning chemicals

Cleaning products are typically washed down drains to treatment plants where biodegradable compounds may break down to safer chemicals, but non-biodegradable toxic chemicals will pass through untreated. Products used outdoors will make their way to storm water drainage systems (and to the campus lakes). Both routes will contribute to pollution of our natural environment. The manufacturing process and disposal of chemicals and packaging also present an avenue for toxic chemicals to pollute the environment. Choose eco- friendly products where possible.

Fairtrade products

A quick and easy way to improve the sustainability on campus is to provide Fairtrade certified products as an alternative to the standard tea and coffee supplies. By choosing Fairtrade the workplace will be directly supporting producers in less developed countries and contributing to sustainable development. Fairtrade offers many social and economic benefits to producers. They receive a fair and stable price that reflects the cost of sustainable production and labour. Emphasis is put on healthy working conditions and the development of community projects whilst encouraging environmentally sound production methods. http://fairtrade.org.nz/

Appendix 6: Reducing Packaging at UoW

Plastic Recycling

Of the 7 plastic packaging types, only types 1 & 2 (PET- drink bottles and HDPE milk bottles) are currently collected in Hamilton. A large percentage of plastic goes to landfill, especially polystyrene. Recycling of plastics is based primarily on economics. If it is economically viable to reform plastic into another product, it can be done. However, only approximately 23% of all plastics are recycled in NZ. The rest are shipped to China, Australia and Malaysia for recycling, and unfortunately a large percentage is also landfilled. In comparison, Europe recycles 51% of plastic.

Over 155,000 tonnes of plastic packaging goes to landfill each year in NZ.

Plastic Types

Plastics are made from petrochemical based polymers, and a raft of other additives.

There are seven main types of plastics used in packaging. The recycling numbers in the triangles have caused some confusion as not all of them are collected for recycling. For example, type 1 drink bottles can be recycled, but type 1 trays cannot be mixed and recycled with them due to the different methods of extrusion and forming. ABS type 7 plastic (i.e. sauce bottles and butter containers) is not readily recycled.

Type 1 Polyethylene Terephthalate (PET)				
PET is a polyester made up	Soft drink bottles, biscuit	Most of our PET bottles are		
of terephthalic acid and	trays and peanut butter jars	baled up and exported to		
monoethylene glycol, and	are made from PET.	Australia and China. Up to		
sometimes dimethyl		45% of PET goes to landfill		
terephthalate.		in NZ.		
Type 2 High Density Polyethyle	ene (HDPE)			
HDPE is made from oil and	Milk bottles, ice cream	Most number 2 plastic is		
ethylene gas, and	containers, juice bottles,	reprocessed in NZ, into		
sometimes Titanium Dioxide.	shampoo, chemical and	recycling bins, compost		
	detergent bottles, buckets,	bins, buckets, detergent		
	rare made from this type of	containers, posts, pipes		
	resin.	and fencing.		
Type 3 Poly vinyl chloride (PVC	Type 3 Poly vinyl chloride (PVC)			
Chloride, dioctanoyl peroxide	PVC is made into cables,	Some PVC is recycled.		
and dicetyl	packaging, guttering water			
peroxydicarbonate, heat	pipes, shower curtains,			
stabilizers, UV stabilizers,	children toys and mats.			
lubricants, plasticizers,				
processing aids, impact				
modifiers, thermal modifiers,				
fillers, flame retardants,				
biocides, blowing agents and				
smoke suppressors.				

	I	
PVC is controversial for the		
use of "plasticizers" which		
are added to make the final		
plastic more flexible, and the		
use of chlorine in the		
product. Chlorine can give		
rise to dioxins in both		
manufacture and also if it is		
burnt for disposal.		
PVC can release chemical		
gases. Some studies indicate		
that this outgassing of		
additives may contribute to		
health complications, and		
have resulted in a call for		
banning the use of DEHP on		
shower curtains, among		
other uses. Car		
companies Toyota, Nissan,		
and Honda eliminated PVC in		
their car interiors in 2007.		
Type 4 Low Density Polyethyle	ene (LDPE).	
LDPE contains benzoyl	Plastic bags and bin liners.	LDPE can be recycled but is
peroxide, ethylene gas,	I lucito bago ana sin inicio.	difficult due to contamination
carbon and benzene.		by food.
carbon and bonzone.		by 100d.
In the marine environment		Most bags go to landfill in
plastic bag litter is lethal,		NZ.
1.		IVZ.
killing at least 100,000 birds,		
whales, seals and turtles		
every year.		
Type 5 Polypropylene (PP).	DD :	DD: 11: N7:
PP is made from oil, carbon,	PP is made into pegs, pipes,	PP is recycled in NZ, but
hydrogen, methyl and	trays. Our banknotes are	there can be issues with
propylene. Some PP	also made from PP.	contamination such as food
contains ammonium and		and labels.
Oleic fatty acids.		
Type 6 Polystyrene (PS)		
PS is a liquid hydrocarbon	PS is recycled into coat	Polystyrene is recycled
made from ethyl benzene,	hangers, coffee cups and	readily in NZ, but it has to be
petrol and	white ware components.	in whole pieces and clean.
hydrofluorocarbons. It can		There is a charge of
also contain benzoyl		\$20 a car load. No kerbside
peroxide.		collection in NZ will take it.
Styrene oligomers in		Landfill charges \$1,400 a
polystyrene containers used		_
for food packaging have		cubic metre, as polystyrene
been found to migrate into		

the food. Other studies		is bulky and does not break	
found that styrene detected		down in landfill.	
in heated polystyrene			
container-packed may			
increase thyroid hormone			
levels. No bacteria or			
microorganisms are able to			
break polystyrene down.			
Extruded polystyrene may			
emit a form of CFC (CFCs			
deplete the ozone layer).			
Type 7 Acrylonitrile-butadiene-styrene (ABS)			
ABS is made from	Musical instruments, golf	ABS is not recycled in NZ. It	
acrylonitrile, butadiene, ethyl	club heads, automotive trim	is a difficult plastic to re-	
benzene, and styrene.	components, automotive	process due to its chemical	
Acrylonitrile is a synthetic	bumper bars, enclosures for	composition.	
monomer produced from	electrical and electronic	·	
propylene and ammonia;	assemblies, protective	China recycles some ABS	
butadiene is a petroleum	headgear, whitewater	into car parts, and a	
hydrocarbon.	canoes, joinery panels,	substantial amount of ABS	
Try at Goal Bott.	luggage and protective	goes into concrete overseas.	
		good into controlle overseas.	
	carrying cases, small kitchen		
	appliances, and toys,		

Toxic chemicals

There has been concern over Bisphenol A (a building block of plastics, and a type of phthalate) leaching from plastics. Bisphenol A is used in food packaging and is known to leach (in small amounts) into food, and is absorbed into our bodies. When some plastics (such as PVC) are exposed to hot liquids or heated, bisphenol A leaches out 55 times faster than it does under normal conditions.³

including Lego bricks.

Bisphenol A is a known endocrine disruptor and can mimic some human hormones. Some studies in animals suggest that Bisphenol A may also affect the reproductive system.

Bisphenol A can be found in PVC type 3 plastics and type 7 plastics, such as children's toys and baby feeding bottles.

Phthalates are so ubiquitous we all have traces in our bodies. Recently the Environmental Protection Agency, EPA, put phthalates on a list of chemicals that "may present a risk" to the environment or human health, because they disrupt hormone activity, and some studies have shown that they are anti-androgens (causing the demasculinizing of males).⁴

³ http://www.scientificamerican.com/article/plastic-not-fantastic-with- bisphenol-a/

⁴ http://www.cbsnews.com/news/phthalates-are-thev-safe/

Phthalates are easily released into the environment because there is no covalent bond between the phthalates and plastics in which they are mixed.

Polystyrene

Polystyrene has one of the highest landfill charges as it is bulky and does not break down. An estimated 200 million polystyrene meat/vege trays go to landfill each year in NZ.

The bulk of Polystyrene on campus in the past, came from computer packaging and coffee cups.

The US EPA has described styrene to be "a suspected toxin to the gastrointestinal tract, kidney, and respiratory system, among others". In June 2011, the US National Toxicology Programme described styrene as "reasonably anticipated to be a human carcinogen".

The U.S. National Toxicology Program of the U.S. Department of Health and Human Services also currently is evaluating styrene's potential toxicity. To date, no regulatory body anywhere in the world has classified styrene as a known human carcinogen, although several refer to it in various contexts as a possible or potential human carcinogen. The International Agency for Research on Cancer considers styrene to be "possibly carcinogenic to humans." http://en.wikipedia.org/wiki/Styrene

Proposal:

- Polystyrene Cups are phased out at the University and replaced with paper cups.
 Polystyrene cups are cheaper than paper cups. However, the health and environmental considerations out-weigh the economics in this instance.
- Suppliers should be responsible for taking back bulk polystyrene packaging such as that used for whiteware and computers.

Costings & Benefits

Туре	Cost	-	+
Polystyrene cups	4 cents each	Non-recyclable	Removed polystyrene cups from
			campus: Less environmental
			impact
			Lower potential health impact
			Lower waste costs (polystyrene
			has the highest landfill charge)
Paper Cups	10 cents each	Compostable	If we changed to paper cups:
			Limited waste to landfill as cups
			can be composted on site and
			compost put on Uni gardens
			No toxic chemicals in paper end
			product

Polystyrene Goal:

Polystyrene packaging on campus is phased out.



KO TE TANGATA FOR THE PEOPLE